EPEVER

HUIZHOU EPEVER TECHNOLOGY CO.. LTD

manual carefully before using the product. X Do not use the product in humid, salt spray, corrosion, greasy,

flammable, explosive, dust accumulative, or other severe environments. X Please reserve this manual for future review.

\_\_\_\_\_

# LiFePO<sub>4</sub> (LFP) Battery

# LFP2.56KWH12.8V-P65L3GF40

# 1. Important Safety Instructions

### Work and storage precautions:

- a) Please store the battery in a cool and dry place. Keep the battery away from corrosive, explosive, and insulating gases or conductive dust, as well as away from sources of fire, heat, and high voltage. It is forbidden to immerse the battery in water and keep children out of reach of the battery. No static electricity exists (static electricity can easily damage the battery protection circuit and cause battery damage).
- b) Fix the battery securely in a reasonable environment, and connect the connector reliably to avoid arcs and sparks caused by the contact friction.
- c) Handle the battery gently to avoid vibration, collision, and pressure shock. Otherwise, it may cause battery short circuit, resulting in high temperature and fire.
- d) Do not short-circuit the battery, and do not disassemble the battery to avoid danger.
- e) Please keep the battery in a half-charge state (40%~80% SOC is preferred). Please use non-conductive materials to wrap the battery to avoid direct contact with metal, which may cause damage to the battery.
- f) Dispose of discarded batteries safely and not put them in fire or liquid.

### Hazard warning:

- a) It is strictly forbidden to crush, drop, collide, puncture, burn, or other destructive acts on the battery.
- b) Do not disassemble the battery. Improper disassembly may damage the battery's protection function, causing battery deformation, heating, smoking, or burning.
- c) Do not short-circuit the battery. Connecting the battery's positive and negative poles with conductive materials, storing and transporting the battery together with conductive materials are prohibited.
- d) Do not heat or burn batteries. Otherwise, it will cause the melting of battery components, loss of safety functions, or electrolyte combustion. Overheating can deform the battery, heat, smoke, or burn.

#### Emergency treatments:

a) Avoid skin and eye contact with the electrolyte when it leaks. In case
of contact, immediately wash with plenty of water and seek help from

1

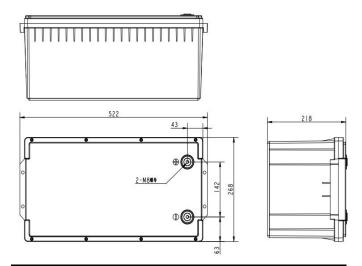
a doctor.

b) It is forbidden for any person or animal to swallow any part of the battery or the substances contained in the battery.

### 2. Appearance



Lithium battery negative terminal
 Description
 Descripti
 Descripti
 Descrip



# 3. Charging Operation

1. General Checking.

- · Check thoroughly including all the cables for showing no damages.
- Make sure the mains supply complies with the specification of the charger and the battery.

2. Turn off the charger and connect it to the battery.

WARNING: Check the battery polarity before connecting to the charger. It is forbidden to reverse connect the battery.

3. Connect the charger to mains supply and turn on the charger.

Standard charge:

Charge to 14.4V with 40A (0.2C) constant current, and then charge to 10A (0.05C) with 14.4V constant voltage cutoff.

Note: All tests stated in this document shall be performed at 25±2°C.

### 4. Discharging Operation

1. Before discharging, ensure the load and equipment are in the off state.

2. Connect the battery to the load and equipment correctly.

WARNING: Check the battery polarity before connecting to the load and equipment. It is forbidden to reverse connect the battery. 3. Turn on the load and equipment.

Standard discharge:

2

### EPEVER

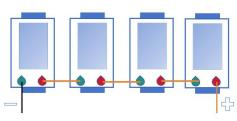
### HUIZHOU EPEVER TECHNOLOGY CO., LTD

After the battery is standard charged, discharging the battery with a constant current of 40A (0.2C) till the battery voltage drops to 10.4V.

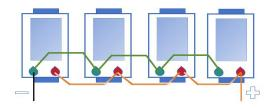
Note: All tests stated in this document shall be performed at  $25\pm2^\circ$ C.

# 5.Connect in series/parallel

• Connect in series (at most 4 pcs)



• Connect in parallel (at most 4 pcs)



WARNING: When the batteries are connected in series or parallel, measure the battery voltage with a multimeter. The battery voltage shall be consistent or the voltage difference is less than 0.2V (it is normal if there is a slight spark during the parallel connection). It is forbidden to connect the battery in series/parallel when the battery voltage exceeds this range.

### 6. Disclaimers

- Please use the LFP batteries under the product specification. It may cause fire or expansion if the batteries are used incorrect.
- We will not guarantee the performance and safety unless the batteries are used under the product specification.
- Improper use or storage of batteries resulting in poor performance is not covered by the warranty.
- When the battery cycle life meets the requirements of the specification, the battery will expire prematurely.

TEL: +86-752-3889706

7. Specifications	
Model	LFP2.56KWH12.8V-P65L3GF40
Battery Type	LiFePO <sub>4</sub>
Nominal Voltage	12.8V
Nominal Capacity	205Ah
Energy	2624Wh
Continuous Discharge Current	100A
Charge Cut-off Voltage	14.4V
Discharge Cut-off Voltage	10.4V
Maximum Charge Current	100A
Maximum Discharge Current	200A@30min
Peak Discharge Current	240A@10S
Recommend Discharge Current	100A
Work Voltage Range	10.4~14.6V
Open-circuit Voltage	12.7~13.4V
Internal Resistance	≤20mΩ
Cycle Life	>4000 times (0.5C charge&discharge 80%DOD @25℃)
Number of series/parallel	Max 4 battery packs in series/ Max 4 battery packs in parallel
Certification	UN38.3 MSDS
Charge&Discharge	Charge: 0°C~+55°C
Temperature	Discharge: -20°C~+60°C
Storage Temperature Range <sup>①</sup>	-5°C~+0°C/35°C~+45°C (≤2month);
	5°C~+35°C (≤3 months, Optimum
	storage temperature); 15℃~+35℃(≤6 months)
Relative Humidity	60%±20% RH
Connect Terminal	M8
Dimension (L x W x H)	522mm*268mm*218mm
Net Weight	23.5±0.5KG
IP Class	IP65
Warranty	3 years (See warranty agreement for details)

① When the battery is stored for more than 3 months, the storage voltage should be maintained at 13~13.4V.

Any changes without prior notice! Version number: V1.1

② For long-term storage, charge at least once every 3 months (no less than 30 minutes@0.2C).